FINGER LAKES

Wyoming County Digital Divide Data

Table of Contents:

Data on Computer and Internet Use in Wyoming County Data on Internet Service Providers (ISP) in Wyoming County Demographic Data Community Profile Maps

Data on Computer and Internet Use in Wyoming County

	New York	Wyoming County
Households with a computer	88.2%	85.6%
with a desktop or laptop	78.8%	75.7%
with a smartphone	74.5%	64.2%
with a tablet or portable wireless		
computer	56.6%	51.0%
with other	5.3%	1.8%
Households with a broadband		
internet subscription	80.9%	75.8%
cellular data plan	54.3%	49.7%
broadband such as cable, fiber		
optic, or DSL	72.2%	57.5%
Satellite	3.4%	8.6%
dial-up alone	0.4%	1.2%
other service alone	0.2%	0.1%
• • • • • • • • • • • • • • • • • • •		

Source: https://www.census.gov/acs/www/data/data-tables-and-tools/narrative-profiles/2018/

Data on Internet Service Providers (ISP) in Wyoming County

Almost 99% of consumers in New York have access to a wired connection with true broadband speeds faster than 25 Mbps. The average download speed in New York is 104.71Mbps.

- There are 6 residential internet providers.
- The fastest speed available is 940Mbps. The average download speed is 32.32Mbps.
- The lowest starting price is \$27.99 /month for service at 6-90 Mbps from Frontier Communications.
- The highest starting price is \$59.99/month for service at 25Mbps from HughesNet.

Source: https://broadbandnow.com

Demographic Data

• 43% of children enrolled in public schools are eligible for free or reduced price lunch in Wyoming County. Source: <u>https://www.countyhealthrankings.org/</u>

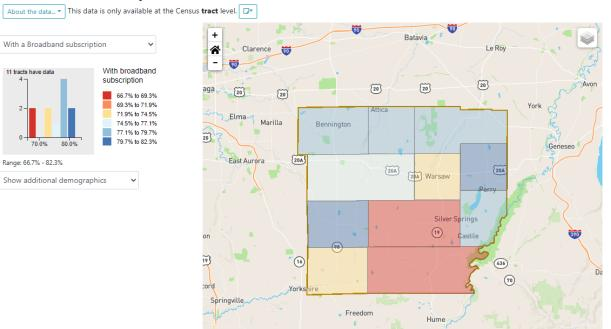
Key Demographics: Wyoming County

	Wyoming
Total population	40,565
Median household income	\$57,914 ± \$1,921
Population per sq/mi	68
Total households	15,815 ± 213
Households per sq/mi	27
Area (sq/mi)	592.8
Families in poverty	10.78% ± 1.77%
Proportion Persons of Color	8.39% ± 0.73%
Proportion Black or African American	4.53% ± 0.40%
Proportion Hispanic or Latino	3.25%
Proportion Native American	0.56% ± 0.31%
Proportion of workers who work from home	3.38% ± 1.06%

Source: https://internet-is-infrastructure.org/

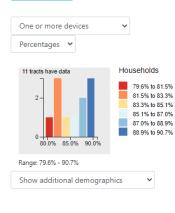
Community Profile Maps

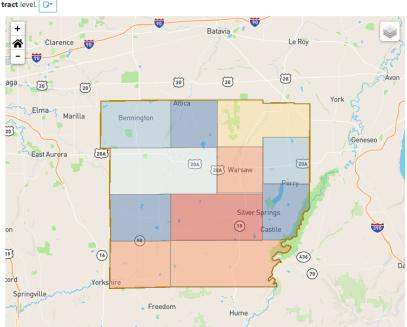
Internet Subscription Rates



Computing Devices in the Home

About the data...
This data is only available at the Census **tract** level.





Source: https://internet-is-infrastructure.org/